



Summary Accounts 2013-2014

Welcome to Kirklees Council's Summary Accounts, which aims to put the formal set of accounts into a format which is concise and more easily understood.

Statement of Accounts

The Council produces a full set of accounts. These can be viewed on the Council's website: www.kirklees.gov.uk/accounts

The Council's audited Statement of Accounts complies with the Chartered Institute of Public Finance and Accountancy's (CIPFA) Code of Practice on Local Authority Accounting, which is based on International Financial Reporting Standards, as well as proper accounting practice defined under statute.

The Statement of Accounts is signed by the Director of Resources. The Council's Corporate Governance and Audit Committee approve the accounts following their audit by the Council's external auditors.

Summary Accounts

The size and scale of Kirklees as an organisation gives rise to a Statement of Accounts that is both a large and complex document. The purpose of this summary is to give interested parties a broad view of the Council's accounts, in a simplified and more understandable format. A reader of this report should gain a better understanding of both the Council's financial performance and available resources.

All the figures behind this summary were compiled having regard to proper accounting practices. In order to provide simplified, meaningful, summary information, some figures have been combined.

It is important to note that although the summary of accounts is based on the fully audited Statement of Accounts, the summary itself has not been audited.

KIRKLEES COUNCIL – SUMMARY ACCOUNTS 2013/14 Income and Expenditure

Revenue Expenditure

Revenue expenditure is day to day expenditure incurred in the running of Council services, including expenses such as salaries and wages, building maintenance, heat and lighting etc.

Revenue expenditure can not be funded from borrowing and each year the Council is required by law to set a balanced revenue budget.

How does this relate to you?

The Council provides a wide variety of services through revenue expenditure including schools, roads, leisure facilities, and refuse collection. The following table illustrates how much was spent on some of these services per head of population, pupil or household, as appropriate.

Schools
Waste Collection & Disposal
Highways, Roads & Transport
Housing (excluding council housing)
Library Service

£6,701 per pupil £82 per household £66 per head £49 per head £21 per head

Where the money was spent

The Council's Income and Expenditure Statement shows the cost in the year of providing Council services. In the private sector the equivalent statement is often called the Profit and Loss account.

In order to aid comparability between different local authorities, councils are required to group services into headings defined by Central Government.

Breakdown of income and expenditure by service

| <u> </u> | | | |
|---|------------------|--------------------------|-------------|
| | | | Net Cost of |
| Service | Expenditure | Income | Services |
| | £ million | £ million | £ million |
| Children's and Education Services | 461.6 | 311.5 | 150.1 |
| Adult Social Care | 135.0 | 43.4 | 91.6 |
| Housing – Council Housing | 117.8 | 90.9 | 26.9 |
| Housing - Other | 143.4 | 123.7 | 19.7 |
| Highways and Transport | 56.1 | 12.1 | 44.0 |
| Cultural | 40.1 | 3.2 | 36.9 |
| Environmental and Regulatory | 35.8 | 6.7 | 29.1 |
| Planning | 24.4 | 12.1 | 12.3 |
| Central Services and other costs | 21.1 | 3.1 | 18.0 |
| Public Health * | 22.9 | 23.2 | -0.3 |
| Net Cost of Services | 1,058.2 | 629.9 | 428.3 |
| Funding | | | |
| General Grants and Contributions | | | -191.0 |
| Business Rates | | | -46.2 |
| Council Tax | | | -137.7 |
| Total Funding available | | | -374.9 |
| Financing and Investment Income a | and Expenditure | mainly | |
| interest paid | | | 45.2 |
| Other Operating Income and Exper | nditure – mainly | value of | |
| assets transferred to Academies | | | 26.3 |
| Deficit on Provision of Services | | | 124.9 |
| Accounting Adjustments - not charged to Council Tax (1) | | | -129.4 |
| Contribution to General Fund Balance (2) | | -4.5 | |

^{*} On 1 April 2013 Public Health services were transferred from Kirklees Primary Care Trust

KIRKLEES COUNCIL – SUMMARY ACCOUNTS 2013/14 Income and Expenditure

- (1) Various accounting charges involving employee pensions and Council's assets by law should not be funded by Council Tax. These items need to be excluded before money is charged to or from the Council's General Fund Balance. Also some statutory charges to Council Tax and Business Rates are not proper accounting charges so need to be added back in before determining the contribution to/from the General Fund Balance. A much more detailed analysis of reserve movements is explained in the Council's Movement in Reserve Statement in the full Statement of Accounts.
- (2) A negative figure represents a surplus on the Council's General Fund which is transferred to the General Fund Balance at year end.

How our services are funded

There are several funding streams the Council uses to fund the net cost of providing services to Kirklees residents:

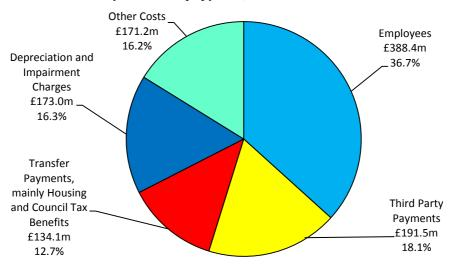
- It receives general grants from Government which are used to support all services, in contrast to service specific grants such as the Dedicated Schools Grants which must be spent on education.
- Council Tax a tax that the Council raises on local homes to support its services.
- Business Rates a tax on businesses, of which councils are allowed to retain 50% locally.

Breakdown of income and expenditure by type

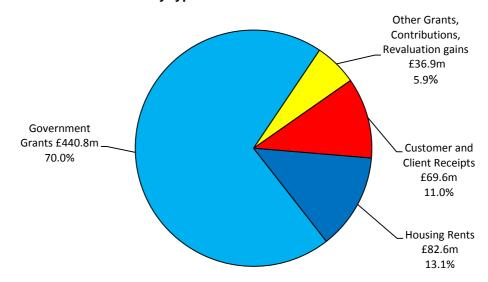
It is also useful to know the type of expenditure incurred as well as which service has spent it. The following graphs break down income and expenditure by type. It should be noted that these graphs show the income and expenditure relating to service expenditure only.

KIRKLEES COUNCIL – SUMMARY ACCOUNTS 2013/14 Income and Expenditure

Breakdown of expenditure by type £1,058.2 million



Breakdown of income by type £629.9 million



KIRKLEES COUNCIL – SUMMARY ACCOUNTS 2013/14 Capital Expenditure

Capital Expenditure

Capital expenditure generally represents money spent by the Council on purchasing, upgrading and improving assets such as buildings and roads. The Council benefits from capital expenditure over a long period of time. Capital expenditure is shown on the Balance Sheet as Long Term Assets. Over the lifetime of an asset its cost is charged to revenue as its value decreases through use. This cost will be represented in the Income and Expenditure Statement as depreciation.

| Capital Expenditure by Service | £ million |
|------------------------------------|-----------|
| Housing (including new PFI scheme) | 54.5 |
| Children's and Education Services | 19.1 |
| Highways and Transport | 15.6 |
| Cultural | 13.5 |
| Support and Trading | 9.7 |
| Environmental and Regulatory | 2.7 |
| Planning | 1.4 |
| Adults | 0.2 |
| Total Capital Expenditure | 116.7 |

Capital expenditure is funded by grants, borrowing, receipts from the sale of assets, as well as revenue contributions. Kirklees is allowed to borrow to invest in assets as long as any borrowing does not breach the Council's prudential borrowing limits.

| Sources of Finance | £ million |
|---|-----------|
| Government Grants and Other Contributions | 28.5 |
| Borrowing | 26.1 |
| PFI Liability | 18.2 |
| Revenue Contributions and Reserves | 39.5 |
| Capital Receipts | 4.4 |
| Total Funding | 116.7 |

KIRKLEES COUNCIL – SUMMARY ACCOUNTS 2013/14 Financial Position (Balance Sheet)

Financial Position of the Council

The Balance Sheet presents the financial position of the Council at 31 March 2014. It shows what the Council owns (assets) and what it owes (liabilities) as well as the amount held in reserves (equal to assets less liabilities).

| | £ million |
|---|------------------|
| Assets - What Kirklees Owns | |
| Property and equipment | 1,661.9 |
| Other long term assets | 6.6 |
| Monies owed to the Council | 94.3 |
| Cash, investments and stocks | 29.0 |
| Linkilitian What Kindana Owen | 1,791.8 |
| Liabilities – What Kirklees Owes | |
| Borrowing | 593.8 |
| Monies owed by the Council | 106.7 |
| Pension scheme (1) | 448.4 |
| Net Worth of the Council | 1,148.9 642.9 |
| Net Worth of the Soundi | 042.3 |
| Financed by Usable Reserves: | |
| General Fund Balance | 44.2 |
| Housing Revenue Account (HRA) Balance | 33.0 |
| Capital Receipts (used to pay off debt or acquire new assets) | 8.1 |
| Capital Grants Unapplied | 20.0 |
| Earmarked Reserves (2) | 89.9 |
| | 195.2 |
| Unusable Reserves (3) | 447.7 |
| Total Council Reserves | 642.9 |

- (1) This represents the Council's net liabilities from its share of the pension fund assets and the commitment of the Council to pay future retirement benefits.
- (2) Earmarked Reserves are kept to cover specific areas of activity and risk. They are also used to carry forward surplus and deficits to following years for very specific areas, e.g. schools balances and grants.
- (3) Unusable Reserves support fixed assets and pensions on the balance sheet and are therefore not available for use.

KIRKLEES COUNCIL – SUMMARY ACCOUNTS 2013/14 Cash Flow

Cash Flow

All organisations require cash to be able to function. The following statement shows how the Council's cash balance (including very short term financial assets) changed in the financial year 2013/14.

| | £ million |
|---|-----------|
| Net Deficit on the provision of services | 124.9 |
| Adjustments for non cash movements (1) | -226.1 |
| Adjustment for items in Net Deficit that are investing or | |
| financing activities | 36.5 |
| Net cash flow from Operating Activities | -64.7 |
| Investing Activities | |
| (mainly from purchase and sale of fixed assets) | 47.7 |
| Financing Activities | |
| (mainly from taking out new and paying off existing | |
| borrowing) | 20.1 |
| Net decrease in Cash and Cash Equivalents | 3.1 |
| | |
| Cash and Cash Equivalents at 1 April 2013 | 29.2 |
| Cash and Cash Equivalents at 31 March 2014 | 26.1 |

(1) Some items are reversed out of the Cash Flow Statement as they have no cash effect in 2013/14. For example, a building on the Balance Sheet is recognised as an expense through depreciation when the economic benefit is received rather than the year in which the asset is purchased.

Housing Revenue Account (HRA)

The Council owns over 23,000 dwellings. The Housing Revenue Account by law must be kept separate from the Council's General Fund Balance and be accounted for separately as a separate fund. This prevents General Fund resources being used to subsidise council housing or vice versa.

| Housing Revenue Account | £ million |
|--|-----------|
| Income | |
| Council house rents | 80.1 |
| Other income | 3.1 |
| PFI grant | 7.9 |
| | 91.1 |
| Expenditure | |
| Repairs and maintenance | 21.6 |
| Supervision and management | 20.2 |
| Depreciation and revaluation/impairment losses | 71.4 |
| Other costs | 5.1 |
| | 118.3 |
| Deficit for the year | 27.2 |
| Capital charges and other adjustments | -28.2 |
| Contribution to HRA balance | -1.0 |

The increase in housing rent in 2013/14 was 3.91% (2012/13 6.9%).

The level of housing rent arrears at the year end were:

31st March 2014 - £4.0m 31st March 2013 - £4.3m

The HRA Balance (£33.0 million) will be used to help sustain a balanced HRA revenue position over the medium to longer term.

KIRKLEES COUNCIL – SUMMARY ACCOUNTS 2013/14 Collection Fund

Collection Fund

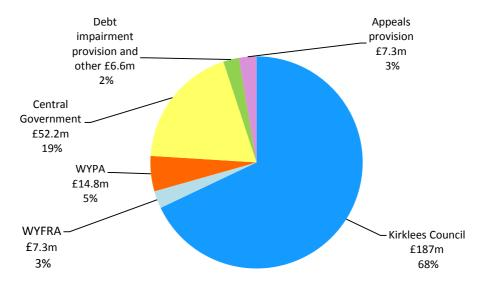
Kirklees Council collects Council Tax on behalf of itself as well as other precepting authorities: West Yorkshire Police Authority (WYPA) and West Yorkshire Fire and Rescue Authority (WYFRA). Council Tax is a residential property tax based on a series of property valuation bandings. In order to manage this arrangement the Council operates a Collection Fund.

The Collection Fund also collects Business Rates (National Non Domestic Rates) on behalf of itself, Central Government and WYFRA. The amount that local businesses pay is calculated by applying the multiplier set by Central Government to their rateable value. At the start of 2013/14 national formula grant for Business Rates ceased and local authorities can now retain 50% locally.

This year the Collection Fund showed income collected from Council Tax of £162.6m and Business Rates of £104.6m.

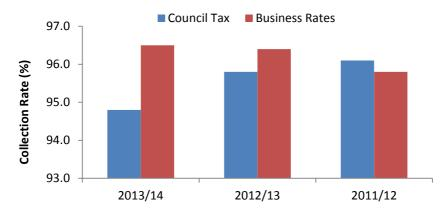
Precepts and demands on the Collection Fund were as follows: Kirklees Council (Council Tax £135.8m, Business Rates £51.2m), Central Government (Business Rates £52.2m), WYFRA (Council Tax £6.3m, Business Rates £1.0m), WYPA (Council Tax £14.8m).

Collection Fund Expenditure



The level of arrears for Council Tax as at 31 March 2014 was £14.2 million (2012/13 £12.4m). The councils share of the arrears outstanding for Business Rates was £2.9m (2012/13 £2.4m).

Collection Rates



KIRKLEES COUNCIL – SUMMARY ACCOUNTS 2013/14 Further Information

Further Information

The focus of this document is to make our accounts more accessible to all our key stakeholders - including:

- Service Users
- Council Tax payers
- Council Tenants
- Business Rates payers
- Employees
- Suppliers
- Anyone who has a general interest in our financial position and performance

As such we would like to hear from you. If you have any further comments or queries regarding this document please contact Financial Management, Risk and Performance on 01484 221000 or by email to General.Finance@kirklees.gov.uk

Our Statement of Accounts can be found on our website along with other useful financial documents, such as our budget, capital plan and previous years Summary Accounts: www.kirklees.gov.uk/accounts

Glossary

Capital Expenditure

Expenditure on the acquisition of assets or expenditure that adds to and not merely maintains the value of assets.

Collection Fund

A separate statutory account under the provisions of the Local Government Finance Act 1988, showing the transactions in relation to Business Rates and Council Tax.

Depreciation

This represents the consumption of an asset over its useful life. If the cash cost of acquiring an asset was charged to revenue in one go, it would distort the year on year figures, and ignore the fact that the organisation has an asset which is generating service potential for the authority.

International Financial Reporting Standards (IFRS)

A set of standards developed globally to ensure that accounts compiled in one country will be comparable to those compiled in another. Most countries across the world now use IFRS, including the UK public sector which uses European Union Adopted IFRS adapted for use in the public sector.

Reserve

A reserve represents resources available to the authority. Most reserves are unusable and support items on the Balance Sheet such as physical assets (e.g. buildings) and future pension payments. Other usable reserves can be used and are separated out on the Balance Sheet. The total value of reserves equals the Council's total net worth to cover future expenditure and specific areas of risk.

Revaluation Loss or Impairment

The value of an asset may be revised down due to changes in Market Value, or due to an impairment resulting in a loss of service potential from the asset. Flood or fire damage are good examples of impairment. When this happens, depreciation would not fully reflect the loss, so an additional charge is put through the Income and Expenditure Statement.

KIRKLEES COUNCIL – SUMMARY ACCOUNTS 2013/14 Glossary

Revaluation Gains/ Reversal of Impairment

If a revaluation loss/impairment has been charged as expenditure, we are required to put any subsequent reversal to income. If the revaluation is not reversing a previous loss this amount is charged instead to the Revaluation Reserve as an unrealised gain.

Third Party Payments

Some Council services are contracted out to third parties. Payments to these providers are classified as Third Party Payments.